

### HIGHLY VARIED NATIONAL IMPACT EXPECTED

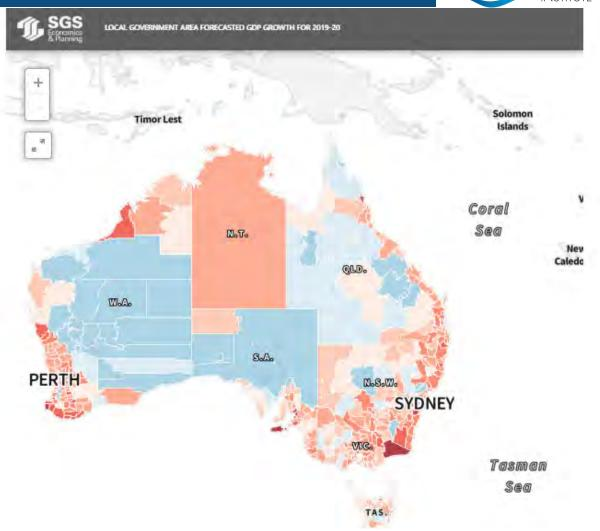


INSIGHTS

COVID-19 and summer bushfires: The economic impact on your suburb and pathways to recovery

Posted May 04, 2020

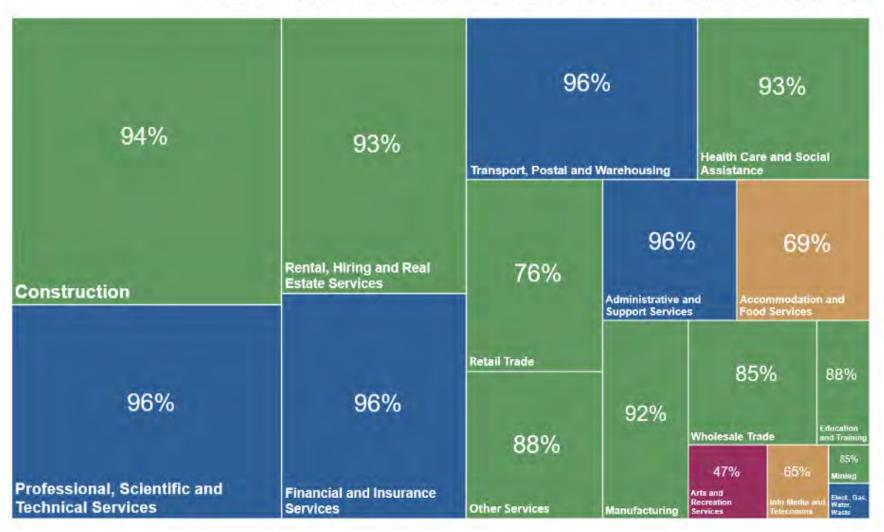
Gross Regional Product forecasts for 2019-20 Blue = growth Orange/red = decline



### RAPID CLOSURE OF CREATIVE AND HOSPITALITY BUSINESSES

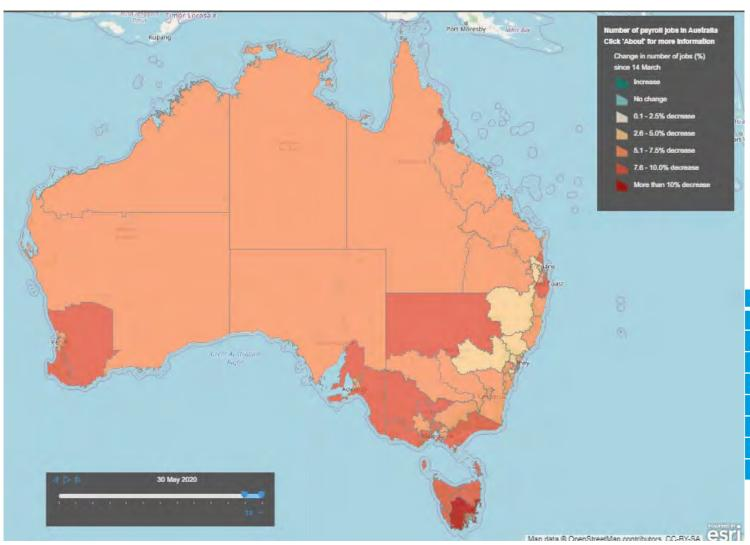


Share of each Industry in the Australian Business Population(a) and the Proportion of businesses that are currently operating(b)



## IMPACTS OF COVID-19, WEEKLY PAYROLL JOBS BY REGION





#### Biggest falls all in regions:

- Places with high historical (structural) unemployment
- Undiversified places with large hospitality/tourism sectors

REGION	Change
Southeast Tas	-10.5%
Warrnambool-Southwest Vic	-9.4%
Launceston Northeast Tas	-9.3%
Northwest Vic	-9.1%
Richmond-Tweed	-8.6%
Latrobe-Gippsland	-8.1%
Bendigo	-8.1%
South East SA	-8.0%

Payroll job numbers change 14 March to 30 May 2020

Source: ABS, 16 June 2020

## JOBKEEPER IS A LIFELINE



Postcode	JobKeeper registered businesses	Share of businesses
Sydney 2000	10,290	24%
Melbourne 3000	6,693	27%
Cairns CBD	3,995	44%
Surfers Paradise	2,949	38%
Toowoomba	2,923	31%
Southport	2,439	31%
Nerang	2,420	41%

Source: Treasury JobKeeper data and

ABS Counts of Australian Businesses Entries and Exits

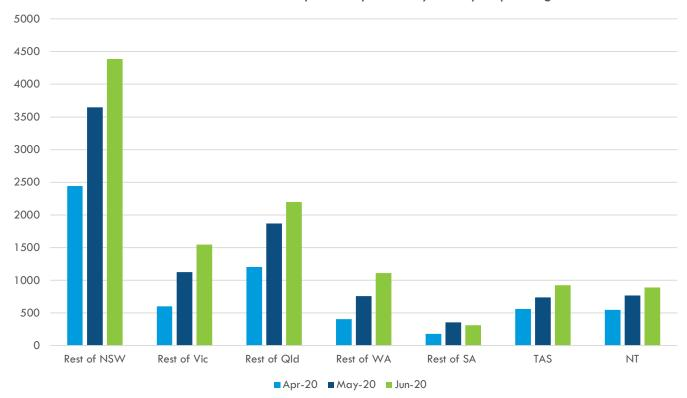
JobKeeper registered businesses dominate many regional postcodes, particularly places with large hospitality, culture/recreation and transport industries.

<u>-</u>	
Eumundi	54%
Byron Bay	66%
Thirroul	48%
Apollo Bay	61%
Barossa Valley	44%
Margaret River	61%
Launceston	37%

### NEW JOB POSTINGS 2020







Over 11,000 new regional job postings in June

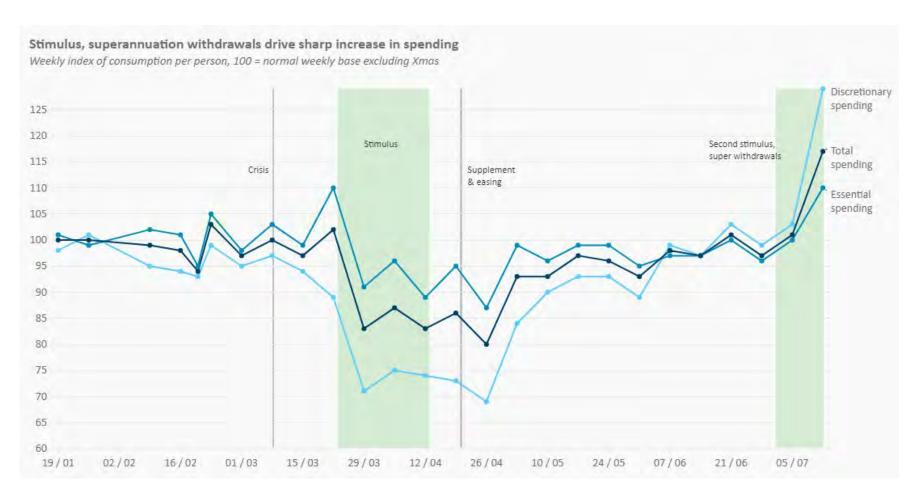
Steady growth in postings for jobs in regions after April low

May-June growth:
Regional 22%
Mainland state capitals 11%

Source: CSIRO Data61 Australian Skills Dashboard

### CONSUMER SPENDING UP THEN DOWN THEN UP AGAIN





Over 11,000 new regional job postings in June

Steady growth in postings for jobs in regions after April low

May-June growth:
Regional 22%
Mainland state capitals 11%

https://www.alphabeta.com/illiontracking

### **REGIONAL RENAISSANCE?**



#### YES

- Mining and agriculture doing OK
- Some labour shortages
- New job postings growing
- Fewer infections and restrictions in regions
- Creative business responses and online sales
- Consumer confidence
- Domestic travel intentions
- Work from home revolution

#### NO

- Legacy of drought and bushfires
- Six months without income
- International tourism stalled
- Deep and localized economic holes
- Structural weaknesses in east coast lifestyle regions
- Greater spending leakage from jump in online sales

### KATHERINE OUTBACK EXPERIENCE



- Katherine based shows in the dry
- Touring show in the wet
- Both constrained by COVID restrictions
- Now offering horse handling
- Riding lessons
- Beginner to advanced
- Dedicated training arena
- Very popular with Territorians!





# LET'S CONNECT



facebook.com/RegionalAus



twitter.com/regionalaus



linkedin.com/company/regional-australia-institute



Sign up to our newsletter: regionalaustralia.org.au/home/newsletters

